Design iGuzzini

iGuzzini

Last information update: March 2025

Product configuration: SF24+X799.01+X805.01

SF24: Graphic - Warm White - Integrated power supply - L DOWN optic X799.01: Flush-mounted polycarbonate guard - for Allure 120x150 - White X805.01: Spacer base for installation via conduit - for Allure 120x150 - White



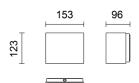
Product code

SF24: Graphic - Warm White - Integrated power supply - L DOWN optic

Technical description

Wall-mounted luminaire with Warm White LED lamps and a Lama L DOWN optic. Consists of an optical assembly, a top glass, a bottom glass and a cover guard to be purchased separately. The optical assembly is made of an aluminium alloy, subjected to a multi-step, pre-treatment process in which the main phases are degreasing, fluorozirconation (a protective surface film) and sealing (with a nano-structured silane layer). The following painting stage consists of a primer and a liquid acrylic paint, cured at 150°C, with a high level of weather and UV ray resistance. The tempered sodium-calcium upper cover glass has black serigraphy on the edge and is 5mm thick. The tempered sodium-calcium lower cover glass has black serigraphy on the edge and is 4mm thick. Fitted with a PG13.5 cable gland for 8.5mm to 12.5mm diameter cables. All external screws used are made of A2 stainless steel.

The product is fixed to the wall by opening the plate on the back of it, securing it to the wall and then rapidly fixing the luminaire to it.



Weight (Kg) White (01) | Black (04) | Green (07) | Grey (15) | Rust Brown (F5) 1.66

Mounting

wall arm

Notes

The raster (whether flush-mounted, with a visible border or a PMMA screen) must be fitted and can be purchased separately.

Complies with EN60598-1 and pertinent regulations















Accessory code

X799.01: Flush-mounted polycarbonate guard - for Allure 120x150 - White

Technical description

Polycarbonate guard to be installed in the lower part of the Allure product. The guard is flush-mounted using two stainless steel screws. Coated with two-component liquid paint (catalyst+ enamel).

Installation

The product is installed using two stainless steel screws.

Colou	ır
White	(01)

Weight (Kg)

0.03

Complies with EN60598-1 and pertinent regulations

Complies with EN60598-1 and pertinent regulations




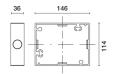
Accessory code

X805.01: Spacer base for installation via conduit - for Allure 120x150 - White

Technical description

Die-cast aluminium spacer base designed for installing the Allure product via conduit tubes. The base is fitted with 4 holes (one on each side of the accessory). The accessory code includes 3 rubber stoppers for the holes that are not used during installation.





Technical data		_	
Im system:	44	Lamp code:	LED
W system:	3.9	Number of lamps for optical	1
Im source:	630	assembly:	
W source:	3.9	ZVEI Code:	LED
Luminous efficiency (Im/W, real value):	11.3	Number of optical assemblies:	1
Im in emergency mode:	-	Intervallo temperatura	from -20°C to +35°C. (*)
Total light flux at or above	llux at or above 0 ambiente:		
an angle of 90° [Lm]:		Power factor:	See installation instructions
Light Output Ratio (L.O.R.)	7	Inrush current:	20 A / 170 μs
[%]:	Maximun		
CRI (minimum):	80	luminaires of this type per	B10A: 31 luminaires
Colour temperature [K]:	3500	miniature circuit breaker:	B16A: 50 luminaires
MacAdam Step:	3		C10A: 52 luminaires C16A: 85 luminaires
		Overvoltage protection:	2kV Common mode & 2kV Differential mode
		Control:	On/off

* Preliminary data

Polar

