Design iGuzzini

iGuzzini

Last information update: February 2025

Product configuration: 541A

541A: SIPARIO Ø122 spotlight - DALI - Flood - OBLens -



Product code

541A: SIPARIO Ø122 spotlight - DALI - Flood - OBLens -

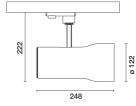
Technical description

Ø122 adjustable spotlight with adapter for installation on a base or electrified track. LED lamp with C.O.B. (Chip on board) technology, -CRI97- high colour rendering and 4000K tone.

Die-cast aluminium body with thermoplastic rear cap and front ring (Mass-Balance). The product can be rotated by 360° around the vertical axis with a mechanical lock and tilted by 90° relative to the horizontal plane. Passive heat dissipation. OptiBeam Lens optical system with Flood optic.

Dimmable electronic DALI-2 power supply integrated in the body of the luminaire.

Spotlight with Push&Go system designed to facilitate and safely accelerate the connection between product and optic accessory. Mechanically disconnecting the accessory allows it to be disengaged but not dropped. Three internal accessories and one external one can be used simultaneously. All internal accessories rotate 360° about the spotlight longitudinal axis.



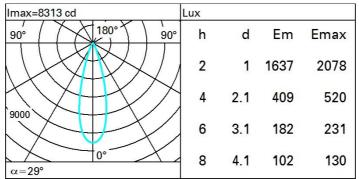
Installation Base or mains voltage track.

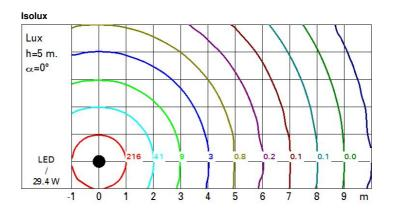
IP20



Technical data					
Im system:	2348	CRI (minimum):	97		
W system:	29.4	Colour temperature [K]:	4000		
Im source:	3010	MacAdam Step:	2		
W source:	26	Life Time LED 1:	> 50,000h - L90 - B10 (Ta 25°C)		
Luminous efficiency (Im/W,	79.9	Lamp code:	LED		
real value):		Number of lamps for optical	1		
Im in emergency mode:	-	assembly:			
Total light flux at or above	0	ZVEI Code:	LED		
an angle of 90° [Lm]:		Number of optical	1		
Light Output Ratio (L.O.R.)	78	assemblies:			
[%]:		Control:	DALI-2		
Beam angle [°]:	29°				

Polar





UGR diagram

Rifle	nt c										
ceil/cav walls work pl.		0.70	0.70	0.50	0.50	0.30	0.70	0.70	0.50	0.50	0.30
		0.50	0.30	0.50	0.30	0.30	0.50	0.30	0.50	0.30	0.30
x	У	crosswise					endwise				
2H	2H	10.9	12.9	11.3	13.2	13.6	10.9	12.9	11.3	13.2	13.6
	ЗH	10.8	12.4	11.2	12.7	13.0	10.8	12.4	11.2	12.7	13.0
	4H	10.7	12.1	11.1	12.4	12.7	10.8	12.1	11.1	12.4	12.7
	6H	10.7	11.8	11.1	12.1	12.5	10.7	11.8	11.1	12.1	12.5
	BH	10.6	11.7	11.0	12.1	12.4	10.7	11.7	11.1	12.1	12.4
	12H	10.6	11.6	11.0	12.0	12.4	10.6	11.6	11.0	12.0	12.4
4H	2H	10.8	12.1	11.1	12.4	12.7	10.7	12.1	11.1	12.4	12.7
	ЗH	10.7	11.7	11.1	12.0	12.4	10.7	11.7	11.1	12.0	12.4
	4H	10.6	11.5	11.0	11.9	12.3	10.6	11.5	11.0	11.9	12.3
	6H	10.2	11.8	10.7	12.2	12.7	10.2	11.8	10.7	12.2	12.7
	HS	10.1	11.8	10.6	12.3	12.8	10.1	11.9	10.6	12.3	12.8
	12H	10.0	11.8	10.5	12.3	12.8	10.0	11.8	10.5	12.3	12.8
вн	4H	10.1	11.9	10.6	12.3	12.8	10.1	11.8	10.6	12.3	12.8
	6H	10.0	11.7	10.5	12.2	12.7	10.0	11.7	10.5	12.2	12.7
	BH	9.9	11.5	10.4	12.0	12.5	9.9	11.5	10.4	12.0	12.5
	12H	10.0	11.1	10.6	11.6	12.1	10.0	11.1	10.6	11.6	12.1
12H	4H	10.0	11.8	10.5	12.3	12.8	10.0	11.8	10.5	12.3	12.8
	6H	9.9	11.5	10.4	12.0	12.5	9.9	11.5	10.4	12.0	12.5
	8H	10.0	11.1	10.6	11.6	12.1	10.0	11.1	10.6	11.6	12.1
Varia	tions wi	th the ot	oserver p	osition a	at spacin	ig:					
S =	1.0H	4.0 / -7.4					4.0 / -7.4				
	1.5H 2.0H	6.6 / -9.8					6.6 / -9.8				