Design Brund

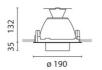
iGuzzini

Last information update: May 2024

### Product configuration: MS15

MS15: Recessed DALI extractable-control gear







### Product code

MS15: Recessed DALI extractable-control gear Attention! Code no longer in production

### Technical description

Die-cast aluminium and thermoplastic material, recessed luminaire complete with C.O.B technology LED lamp in a 3000K warm white colour tone with high color rendering index. Luminaire with flood optic complete with high level light output and uniform distribution OPTIBEAM reflector. The product permits an internal rotation around the 335° vertical axis and the 65° horizontal plane with continuous friction (only on this rotation). Product complete with a DALI driver separate from the luminaire.

#### Installation

Recessed in false ceilings, with thicknesses starting from between 1 mm and 20 mm, using special steel torsion springs and hinged brackets.

 Colour
 Weight (Kg)

 White (01) | Grey (15)
 1.46

## Mounting

ceiling recessed

# Wiring

product complete with DALI components

## Notes

For compliance with the NFC 20-455 standard use an optional filter code MW57 for each optical assembly

Complies with EN60598-1 and pertinent regulations

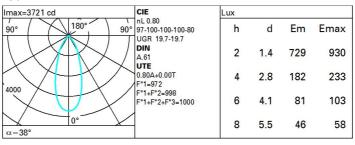






Technical data				
Im system:	1998	CRI:	90	
W system:	25.1	Colour temperature [K]:	3000	
Im source:	2500	MacAdam Step:	2	
W source:	22	Life Time LED 1:	> 50,000h - L80 - B10 (Ta 25°C)	
Luminous efficiency (lm/W,	79.6	Lamp code:	LED	
real value):		Number of lamps for optical	1	
Im in emergency mode:	-	assembly:		
	0	ZVEI Code:	LED	
an angle of 90° [Lm]:		Number of optical	1	
Light Output Ratio (L.O.R.)	80	assemblies:		
[%]:		Control:	DALI	
Beam angle [°]:	38°			

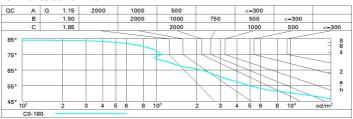
### Polar



## **Utilisation factors**

R	77	75	73	71	55	53	33	00	DRR
K0.8	71	67	65	62	67	64	64	61	76
1.0	75	71	68	67	70	68	68	65	81
1.5	79	76	74	72	75	73	72	70	87
2.0	81	79	78	76	78	77	76	74	92
2.5	83	81	80	79	80	79	78	76	95
3.0	84	83	82	81	81	81	79	77	97
4.0	85	84	83	83	83	82	81	79	99
5.0	85	85	84	84	83	83	82	80	100

### Luminance curve limit



Corre	cted UC	GR values	at 2500	) Im bar	e lamp lu	eu oni mu	flux)					
Rifled	et.:											
ceil/cav walls work pl. Room dim		0.70	0.70	0.50	0.50	0.30	0.70	0.70	0.50	0.50	0.30	
		0.50 0.20	0.30	0.50 0.20	0.30 0.20	0.30 0.20	0.50 0.20	0.30 0.20	0.50 0.20	0.30	0.30	
												viewed
		X	У	crosswise					endwise			
2H	2H	20.2	20.9	20.5	21.1	21.4	20.2	20.9	20.5	21.1	21.	
	ЗН	20.1	20.7	20.4	21.0	21.2	20.1	20.7	20.4	21.0	21.	
	4H	20.0	20.6	20.4	20.9	21.2	20.0	20.6	20.4	20.9	21.	
	бН	20.0	20.5	20.3	8.02	21.1	20.0	20.5	20.3	20.8	21.	
	HS	19.9	20.4	20.3	20.7	21.1	19.9	20.4	20.3	20.7	21.	
	12H	19.9	20.3	20.3	20.7	21.0	19.9	20.3	20.3	20.7	21.	
4H	2H	20.0	20.6	20.4	20.9	21.2	20.0	20.6	20.4	20.9	21.	
	ЗН	19.9	20.4	20.3	20.7	21.0	19.9	20.4	20.3	20.7	21.	
	4H	19.8	20.2	20.2	20.6	21.0	19.8	20.2	20.2	20.6	21.	
	6H	19.7	20.1	20.1	20.5	20.9	19.7	20.1	20.1	20.5	20.	
	HS	19.7	20.0	20.1	20.4	8.02	19.7	20.0	20.1	20.4	20.	
	12H	19.6	19.9	20.1	20.3	20.8	19.6	19.9	20.1	20.3	20	
вн	4H	19.7	20.0	20.1	20.4	20.8	19.7	20.0	20.1	20.4	20.	
	6H	19.6	19.8	20.0	20.3	20.8	19.6	19.8	20.0	20.3	20	
	HS	19.5	19.8	20.0	20.2	20.7	19.5	19.8	20.0	20.2	20.	
	12H	19.5	19.7	20.0	20.2	20.7	19.5	19.7	20.0	20.2	20.	
12H	4H	19.6	19.9	20.1	20.3	20.8	19.6	19.9	20.1	20.3	20.	
	бН	19.5	19.8	20.0	20.2	20.7	19.5	19.8	20.0	20.2	20.	
	HS	19.5	19.7	20.0	20.2	20.7	19.5	19.7	20.0	20.2	20.	
Varia	tions wi	th the ob	server p	osition	at spacin	ıg:						
S =	1.0H	5.2 / -14.1					5.2 / -14.1					
	1.5H		8.0 / -16.5					8.0 / -16.5				